9

10

11

12

13

14

15

16

17

18

19

20

22

23

24

25

26

27

28

29

30

31

32

33

34

35

36

37

38

39

40

41

42

43

44

45

46

47

48

49

A2-CLM : Few-shot Malware Detection Based on Adversarial **Heterogeneous Graph Augmentation**

Anonymous Author(s)

ABSTRACT

Malware attacks, especially "few-shot" malware, have profoundly harmed the cyber ecosystem. Recently, malware detection models based on graph neural networks have achieved remarkable success. However, these efforts over-rely on sufficient labeled data for model training and thus may be brittle in few-shot malware detection because of the label scarcity. To this end, we propose a self-supervised malware detection framework based on graph contrastive learning and adversarial augmentation, termed A2-CLM, to address the challenge of few-shot malware detection. Particularly, A2-CLM first depicts the malware execution context with a sensitivity heterogeneous graph by assessing the security semantic of each behavior. Afterwards, A2-CLM designs multiple adversarial attacks to generate more practical contrastive pairs, including the PGD attack, attribute masking attack, meta-graph-guide sampling attack, direct system calls attack, and obfuscation attack, which is beneficial to strengthening the model's effectiveness and robustness. To alleviate the training workload of contrastive learning, we introduce a momentum strategy to train the multiple graph encoders in A2-CLM. Especially on 1-shot detection tasks, A2-CLM achieves performance gains of up to 24.63% and 4.58% against supervised and self-supervised detection methods, respectively.

CCS CONCEPTS

• Security and privacy \rightarrow Few-shot malware detection.

KEYWORDS

few-shot malware detection, security semantic, graph contrastive learning, adversarial heterogeneous graph augmentation

ACM Reference Format:

Anonymous Author(s). 2018. A2-CLM : Few-shot Malware Detection Based on Adversarial Heterogeneous Graph Augmentation. In Proceedings of Make sure to enter the correct conference title from your rights confirmation emai (Conference acronym 'XX). ACM, New York, NY, USA, 14 pages. https://doi. org/XXXXXXXXXXXXXXXXX

1 INTRODUCTION

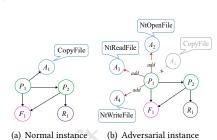
Driven by the advent of sophisticated attack vectors, the exponential increase of new malware seriously disturbs the health of the network environment and degrades the user experience [11, 69]. According to a recent report [4], AV-TEST identified over 450,000

50 Unpublished working draft. Not for distribution.

51 52 53

- 57

58 2023-01-18 06:12. Page 1 of 1-14.



59 60

61 62

63 64

65

66

67

68

69

70

71

72

73

74

75

76

77

78

79

80

81

82

83

84

85

86

87

88

89

90

91

92

93

94

95

96

97

98

99

100

101

102

103

104

105

106

107

108

109

110

111

112

113

114

115

116

Figure 1: (a) A normal malware instance; (b) An adversarial malware instance using code obfuscation techniques.

new malware registrations daily, many of which are wild instances of malware or new families that have not yet been seen, making it difficult to collect and label analyzable samples [1]. As a result, effectively detecting malware, particularly newly emerging malware, is critical in network security to protect users from future threats. Deep learning exhibits a crucial role in malware detection, as it can automatically learn the feature vectors from the malware samples [9, 15]. Generally, these approaches can be roughly divided into two scopes: feature-based and heterogeneous graph-based malware detection methods. Specifically, the feature-based detection methods concentrate on extracting representative signature or behavior features, such as opcodes [17, 40, 64], permissions[3, 8], API call sequences [11, 22, 38, 46, 66], and network traffic [35, 65]. However, these methods merely emphasize the isolated features of the malware and ignore the contextual structural information of malware propagation. Thus, several studies have strove to capture the interactive structure patterns for malware detection by leveraging heterogeneous graphs [14, 29, 30, 49, 55]. These methods model the various malware entities as a heterogeneous graph and employ graph neural networks (GNNs) to learn a more comprehensive low-dimensional representation.

Despite the aforementioned deep learning-based detection methods recently showing the great potential in malware detection, unfortunately, they are mostly plagued by two flaws. Firstly, the existing deep learning-based detection methods severely rely on training a proper model in a supervised end-to-end manner, where a large number of task-specific labels are needed [48, 61]. However, the few-shot issue of malware detection tasks is significant, where each class of the training set contains a limited number of samples [45], which may disable the existing deep learningbased methods. Secondly, the existing deep learning-based detection methods that emphasize grasping attack details of known training samples often lead to poor generalization capabilities and a lack of robustness [13, 67] against adversarial samples shown in Figure 1(b). Actually, an experienced attacker always replaces sophisticated malicious behavior (i.e., the malicious API operation "CopyFile" in Figure 1(a)) with equivalent normal behavior (i.e., the

⁵⁴ 55

⁵⁶

Conference acronym 'XX, June 03-05, 2018, Woodstock, NY

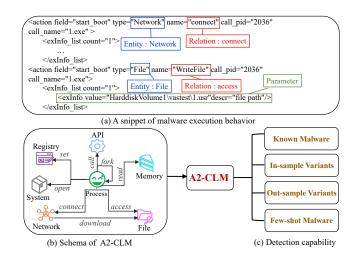


Figure 2: Network schema and detection capability of A2-CLM.

benign API operations ("NtOpenFile", "NtReadFile", "NtWriteFile") in Figure 1(b)) to evade detection, resulting in the existing detection models being feeble for defending these advanced variant attacks.

To this end, malware detection models need to become more robust in the face of unseen, even unlabeled, few-shot malware, which leads to our innovations below.

In this paper, we present a self-supervised graph Contrastive Learning few-shot Malware detection framework with Adversarial heterogeneous graph Augmentation (i.e., A2-CLM) to achieve a more robust and effective few-shot malware detection. Concretely, A2-CLM first advocates a sensitivity heterogeneous graph to model malware's interactive behavior (Figure 2(a)) as the contrastive instance (Figure 2(b)), whose key insight is that the pre-determined sensitivity of run-time behavior can assist in accurate few-shot malware detection. Then, to manufacture more practical augmented instances for few-shot malware detection, A2-CLM explores comprehensive adversarial augmentations such as attribute-level adversarial attacks and structure-level adversarial attacks to simulate the case of Figure 1(b), which provides input data with rich and reasonable noise for the subsequent instance-based discriminator. Finally, inspired by the soaring performance of contrastive learning in computer vision [10, 20, 24] and natural language processing [12, 27, 60], A2-CLM introduces self-supervised graph contrastive learning to train the graph encoders to generate robust and powerful representations, which eventually achieve the ability of malware detection with a small number of unlabeled samples (Figure 2(c)).

To conclude, the major contribution of this work can be summarized as follows:

• We present a novel few-shot malware detection framework, termed A2-CLM, to utilize adversarial heterogeneous graph augmentation to contribute to self-supervised graph contrastive learning, which is capable of achieving more effective and robust malware detection since A2-CLM prevents some cases, such as code obfuscation variants, from being misclassified by the detection model.

175 176

$$A_3:(P_1) \longrightarrow (A_1) \longrightarrow (P_2) \qquad M_4:(P_1) \longrightarrow (M_1) \longrightarrow (P_2) \qquad 177$$

$$A_5:(P_1)$$
 a P_2 $M_6:(P_1)$ P_2 P_2

$$M_{7}: (P_{1}) \xrightarrow{o} (S_{1}) \xrightarrow{o^{-}} (P_{2})$$

$$M_{8}: (P_{1}) \xrightarrow{cn} (N_{1}) \xrightarrow{d} (F_{1}) \xrightarrow{a^{-}} (P_{2})$$

- Figure 3: Meta-graphs of A2-CLM.
- We present a sensitivity heterogeneous graph to model malware instances that fully exploits the propagative structure information as well as the security semantics of various malicious interactive behaviors. A sensitivity grading method that integrates statistics-based and clustering-based techniques, in particular, assigns varying degrees of sensitivities to each interactive behavior, which can aid in accurate fewshot malware detection and improve the interpretability of detection results.
- We design two-level adversarial attacks to generate more practical contrastive pairs for few-shot malware, including the PGD attack, attribute masking attack, meta-graph-guide sampling attack, direct system calls attack, and obfuscation attack, each of which imposes certain semantic or structural priors and is beneficial to learning more robust representations.
- Finally, we extensively evaluate A2-CLM on diverse real-. world datasets. A2-CLM achieves significant performance gains in accuracy and F1-score compared to state-of-the-art baselines, especially in few-shot malware detection tasks, where it can achieve at least 4.58% and 3.52% improvements on the 1-shot task and 10-shot task, respectively.

PRELIMINARIES 2

 M_7

DEFINITION 1. Few-shot Learning (FSL) [57] Few-shot learning is a type of machine learning (specified by E, T, and P), where E contains only a limited number of examples with supervised information for the target T, usually less than 20.

DEFINITION 2. Sensitivity Heterogeneous Graph of Few-shot **Malware (SHGFM).** A sensitivity heterogeneous graph $G = (\mathcal{V}, \mathcal{E}, \mathbf{S})$ of the few-shot malware with a node type mapping $\Psi : \mathcal{V} \mapsto \mathcal{T}$ and an edge type mapping $\psi : \mathcal{E} \mapsto \mathcal{R}$. Let \mathcal{V} be the set of nodes, $\mathcal{E} \subseteq \mathcal{V} \times \mathcal{V}$ be the set of relationships between nodes in \mathcal{V} , and $S \in \mathbb{R}^{d \times f}$ is the sensitivity attribute matrix. Each node $v_x \in \mathcal{V}$ belongs to one particular malware entity type in the node type set $\mathcal{T}: \Psi(v_x) \in \mathcal{T}$, and each edge $e_x \in \mathcal{E}$ belongs to a particular relationship type in the edge type set $\mathcal{R}: \psi(e_x) \in \mathcal{R}$, where $|\mathcal{T}| + |\mathcal{R}| > 2$. The x-th row vector $s_x \in \mathbb{R}^f$ of the sensitivity attribute matrix denotes the entity attribute feature that concatenates the sensitivity score of node v_x , where each sensitivity score belongs to $\{1, 2, 3\}$ assesses the degree of malice of the corresponding run-time behavior.

179

180

181

182

183

184

185

186

187

188

189

190

191

192

193

194

195

196

197

198

199

200

201

202

203

204

205

206

207

208

209

210

211

212

213

214

215

216

217

218

219

220

221

222

223

224

225

226

227

228

229

230

231

232

173

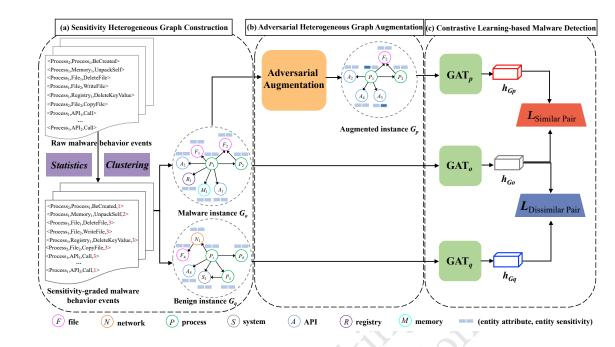


Figure 4: Overview of A2-CLM. (a) Sensitivity Heterogeneous Graph Construction intends to model the sensitivity-graded behavior of the target malware with a sensitivity heterogeneous graph G_o , which holds processes, APIs, files, networks, systems, registries, memories, and their interactive relationships. (b) Adversarial Heterogeneous Graph Augmentation crafts more challenging augmented instances G_p through two levels of adversarial augmentation, such as attribute-level adversarial attacks and structure-level adversarial attacks. (c) Contrastive Learning-based Malware Detection authorizes multiple GAT encoders, which can concurrently obtain the graph-level representations h_{G_o} , h_{G_p} , and h_{G_q} ; then, the InfoNCE loss function is encouraged to evaluate the correspondence between the original malware instance and its augmented instances for the ultimate detection.

DEFINITION 3. Meta-graph [68]. A meta-graph M is a directed acyclic graph with a single source node n_s (i.e., with in-degree 0) and a single target node n_t (i.e., with out-degree 0), defined on a SHGFM $G = (\mathcal{V}, \mathcal{E}, S)$ with schema $T_G = (\mathcal{A}, \mathcal{R})$, then a meta-graph can be defined as $M = (\mathcal{V}_M, \mathcal{E}_M, \mathcal{A}_M, \mathcal{R}_M, n_s, n_t)$, where $\mathcal{V}_M \in \mathcal{V}$, $\mathcal{E}_M \in \mathcal{E}$ are constrained by $\mathcal{A}_M \in \mathcal{A}$ and $\mathcal{R}_M \in \mathcal{R}$, respectively.

Figure 3 shows eight types of meta-graphs, and different metagraphs express different semantic information.

3 METHODOLOGY

In this section, we first formalize the few-shot malware detection problem and then elucidate the details of A2-CLM (shown in Figure 4), which includes three components: (1) sensitivity heterogeneous graph construction (Figure 4(a)); (2) adversarial heterogeneous graph augmentation (Figure 4(b)); and (3) contrastive learning-based malware detection (Figure 4(c)).

3.1 Problem Statement

Few-shot Malware Detection. As the means of attack by hackers become more and more sophisticated [1, 54], many new emerging malware attacks make it difficult to collect sufficient analysis samples in the wild, resulting in the "few-shot problem" that is critical in malware detection tasks. Additionally, the security semantics implied by different run-time behaviors are valuable for few-shot malware detection, which are missed by existing 2023-01-18 06:12. Page 3 of 1–14.

studies. For example, in Figure 4(a), the behavior "Process 2036 created by Process 208 starts execution (i.e. (*Process*₁, *Process*₂, BeCreated))" is normal, while the behavior "Process 2036 modifies *HarddiskVolume1\vastest\1.usr* (i.e. (*Process*₁, *File*₂, Write-File))" is malicious. The observations above motivate us to use self-supervised learning and malware fine-grained execution context to improve few-shot malware detection.

Recently, contrastive learning has shown sweeping successes in few-shot learning [56], which concentrates on leveraging the data's inherent co-occurrence relationships as self-supervision without the task-specific labeled information. In this work, we develop a graph contrastive learning few-shot malware detection framework that uses adversarial augmentation to improve the model's robustness with adversarial perturbations in a self-supervised manner.

A2-CLM. Given the target malware's executive behavior events $D_o = \{e_1, \dots, e_{|D|}\}$, A2-CLM first grades each run-time behavior with varying degrees of sensitivities calculated from the parameter information involved in each event by statistics-based and clustering-based techniques. Then A2-CLM leverages a sensitivity heterogeneous graph G_o to model the sensitivity-graded behavior events D'_o . To craft more challenging contrastive pairs, A2-CLM fully augments *m* positive instances $\mathbf{G}_p^o = (G_{p,1}^o, \dots, G_{p,m}^o)$ with two levels of adversarial attacks on the original G_o and randomly chooses *n* negative instances $\mathbf{G}_Q^o = (G_{q,1}^o, \dots, G_{q,n}^o)$ from the rest

356

357

358

359

360

361

362

363

364

365

366

387

388

389

390

391

392

393

394

395

396

397

398

406

of the software types (e.g., benign, Trojan.Kazy, and so on). Afterwards, using encoders GAT_o , GAT_p , and GAT_q , A2-CLM learns the graph-level representations of G_o , G_p^o , and G_Q^o . Finally, A2-CLM utilizes the instance discriminators based on contrastive learning to evaluate the agreement of each instance pair and outputs the predicted malware type of the target few-shot malware G_o .

Generally, the critical issues that A2-CML hankers for settling are as follows:

- *Issue*₁: How to generate the fine-grained and robust instances for few-shot malware detection tasks?
- *Issue*₂: How to create more proper and practical positive and negative contrastive instance for malware heterogeneous graphs?

*Issue*₃: What are the discrimination rules of few-shot malware detection?

3.2 Sensitivity Heterogeneous Graph Construction

As shown in Figure 4(a), we collect the underlying executive be-367 havior of malware in the KingKong system [44], which holds abun-368 dant interactive relationships among heterogeneous malware ob-369 jects (e.g., APIs, processes, networks, etc.). Hence, to address Issue, 370 it is insightful to take advantage of the heterogeneous graph to 371 model various heterogeneous malware entities and relationships for 372 few-shot malware detection tasks. Unfortunately, the existing het-373 erogeneous graph-based detection methods, such as MatchGNet [55], 374 MG-DVD [29], and so on, merely emphasize malware object type 375 and interactions among them; they ignore the security semantics 376 implicit in run-time behavioral parameters, which assist in identify-377 ing malicious patterns and improve the interpretability of detection 378 results. To this end, A2-CLM is responsible for associating each 379 run-time behavior with crucial degrees of sensitivity by exploiting 380 the security semantics of specific parameters. Concretely, we pro-381 pose a sensitivity grading method that integrates statistics-based 382 and clustering-based techniques to divide the entire behavior space 383 into three categories, such as benign (i.e., sensitivity of 1), sensi-384 tive (i.e., sensitivity of 2), and malicious (i.e., sensitivity of 3), which 385 represent distinct security semantics. 386

3.2.1 Sensitivity Grading. We first employ a statistics-based method to tackle the run-time behavior by estimating the distribution of behavioral parameters in malicious software and benign software. Concretely, we implement term frequency inverse document frequency (TF-IDF) [19, 58] to assess the sensitivity of each behavior event. Formally, the frequency can be expressed as:

$$TF_i = \frac{n_i}{\sum_k n_k},\tag{1}$$

where n_i is the number of occurrences of parameter *i* in events set D, and $\sum_k n_k$ is the sum of the occurrences of all parameters in the events set D.

Let TF_m denote the frequency of a parameter in malicious software, while DF_m refers to the frequency of the software containing the parameter. TD_m equals $TF_m \times DF_m$. Similarly, TF_b , DF_b , and TD_b denote the corresponding values in benign software. Thereby, for a parameter, if it has a higher TD_m but lower TD_b , it may imply malicious behavior with a high probability, while a parameter with a lower TD_m and a higher TD_b is more likely to be benign.

 Table 1: Example of Several Behavior Events And Assigned

 Sensitivities in Virus:Win32/Shodi.I

Behavior Event	Sensitivity
$\langle Process_{2036}, Process_{208}, BeCreated \rangle$	1
$\langle Process_{2036}, Memory, LoadLibrary \rangle$	1
$\langle Process_{2036}, File, ReadFile \rangle$	2
$\langle Process_{2036}, System, CreateMutex \rangle$	2
$\langle Process_{2036}, File, WritePEFile \rangle$	3
$\langle Process_{1928}, Network, QueryDNS \rangle$	3

For the behavior events uncovered by the statistics-based technique, we utilize a clustering-based technique to further evaluate their sensitivity. Specifically, we make the involved parameters of each behavior event compose a document (*d*), in which each parameter is a string. Therefore, we can formalize the parameter clustering as short text clustering and utilize the powerful GSDMM [62] to achieve the purpose. Finally, with the statistics-based and clusteringbased techniques, the entire malware behavior events space is covered, and they can be divided into *K* (i.e., *K* = 3) categories following their run-time parameters, which completely correspond to the benign, sensitive, and malicious three types in Table 1.

3.2.2 Sensitivity Heterogeneous Graph Construction. Given the behavior events of the target malware after sensitivity grading, A2-CLM extracts 7 types of malware objects (i.e., process, API, file, system, registry, memory, and network), 8 types of interactive relationships (i.e., Process \xrightarrow{fork} Process, Process \xrightarrow{call} API, Process \xrightarrow{access} File, Process \xrightarrow{open} System, Process $\xrightarrow{connect}$ Network, Process \xrightarrow{read} Memory, Process \xrightarrow{set} Registry, and Network $\xrightarrow{download}$ File), and 3 types of sensitivity (i.e., benign, sensitive, and malicious) from them, which can roundly characterize the attack patterns of few-shot malware. Then, starting with the target process node Tar, we insert the event e_i into SHGFM, where $e_i.Nei \in V$. Eventually, we obtain the fine-grained sensitivity heterogeneous graph G_o of the target malware, which represents as the adjacency matrix A_o and sensitivity attribute matrix S_o .

3.3 Adversarial Heterogeneous Graph Augmentation

Clearly, the performance of contrastive learning is heavily dependent on the design of positive and negative instance pairs, and improper choice of data augmentation can degrade downstream performance [23, 59]. Unfortunately, prior graph contrastive learning efforts highlight the generation of trivial augmented instances for homogeneous graph-structured data by randomly adding or deleting nodes or edges [39, 59], which are not applicable to malware heterogeneous graph instances due to neglecting the nonlinear dependencies of various heterogeneous entities. Hence, to puzzle out *Issue*₂, we prefer to implement adversarial heterogeneous graph augmentation to compensate for the limitation of the existing graph contrastive learning by generating more challenging positive pairs and effective negative pairs, which is beneficial to improving the model's robustness by investigating the adversarial attack derived

Trovato et al.

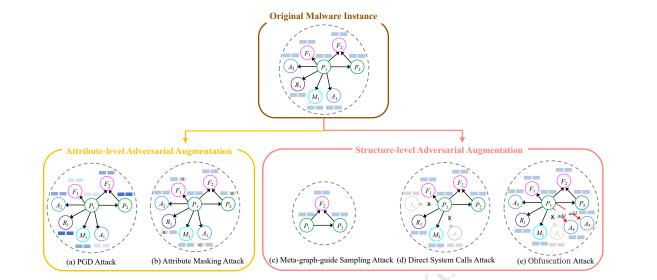


Figure 5: Five types of adversarial heterogeneous graph augmentations. (a) PGD Attack; (b) Attribute Masking Attack; (c) Meta-graph-guide Sampling Attack; (d) Direct System Calls Attack; (e) Obfuscation Attack.

from malware domain knowledge. Concretely, as shown in Figure 5, we design five malware adversarial heterogeneous graph augmentations by modifying graph structure (i.e., structure-level adversarial augmentation) and node attributes (i.e., attribute-level adversarial augmentation), including the PGD attack, attribute masking attack, meta-graph-guide sampling attack, direct system calls attack, and obfuscation attack, which can be utilized to train a robust graph contrastive learning model for few-shot malware detection.

3.3.1 *PGD Attack.* To perform the transformations on the sensitivity attribute matrix S, we first project the attributed features of all nodes in SHGFM to a common space since nodes in SHGFM have different types. Formally, for each node $v_x \in \mathcal{V}$ with type $T_x \in \mathcal{T}$ and sensitivity attribute feature $s_x \in S$, the projection function $g(\cdot)$ is defined as follows:

$$s'_{x} = g(s_{x}) = s_{x} W_{T_{x}},$$
 (2)

where s'_x is the transformed node sensitivity attribute feature, and W_{T_x} is the projection weight matrix for node type T_x (T = 7).

As shown in Figure 5(a), with the processed s'_x , we apply the project gradient descent (PGD) attack [32] to infuse perturbation δ into the node sensitivity attribute features of SHGFM. Concretely, the attribute feature attacked by PGD can be denoted as

$$\hat{s}_x' = s_x' + \delta, \tag{3}$$

where the perturbation δ can be optimized as follows:

$$\delta = \arg \max_{\|\delta'\|_{n \le \epsilon}} \mathcal{L} (\theta, s'_x + \delta'), \tag{4}$$

where $\|\cdot\|_n$ denotes the l_n -norm distance metric, ϵ is the perturbation budget, θ is the model parameters, and \mathcal{L} is the contrastive loss function. Finally, we obtain the first kind of augmented instance $G_{p,1}^o = (\mathcal{V}, \mathcal{E}, \mathbf{S} + \delta)$ of the original few-shot malware instance G_o .

3.3.2 Attribute Masking Attack. The attribute masking attack is another attribute-level adversarial augmentation, as shown in Figure 5(b). Encouraged by the significant effect of node attribute 2023-01-18 06:12. Page 5 of 1–14.

masking on homogeneous graphs [63], we extend it to heterogeneous graphs to generate more elegant positive instances for fewshot malware by performing the transformation on the processed sensitivity attribute matrix S_0 . Formally, we have

$$\mathcal{H}^{mask}(\mathbf{S}'_o) = \mathbf{S}_o * (1 - \mathbf{L}_m) + \mathbf{V} * \mathbf{L}_m, \tag{5}$$

where * is the element-wise multiplication; L_m denotes the masking location matrix, and $V \sim N(\mu, \sigma^2)$ denotes the masking Gaussian noise. Ultimately, we obtain the second kind of augmented instance $G_{p,2}^o = (\mathcal{V}, \mathcal{E}, \mathbf{S}')$ of the original malware instance G_o .

3.3.3 Meta-graph-guide Sampling Attack. An effective method to generate augmented instances is sampling. Different from the samplingbased data augmentation on homogeneous graphs (*e.g.*, ego-net sampling [63] or uniform sampling [59]), we design a tailored metagraph-guide sampling attack for heterogeneous graphs, which follows certain semantics to sample from the global heterogeneous graph. Specifically, as illustrated in Figure 5(c), given the pre-defined meta-graph M_i and G_o , the meta-graph sampled neighborhood $N^{(i)}$ is:

$$N^{(i)} = \{ Nei | (Nei, Tar) \in M_i, (Tar, Nei) \in M_i \}, \tag{6}$$

where $N^{(i)}$ contains all visited neighbor nodes *Nei* when the target process node *Tar* walks along with meta-graph M_i . Eventually, we obtain the third kind of augmented instance $G_{p,3}^o = (N^{(i)}, \mathcal{E}^{(i)}, \mathbf{S}^{(i)})$ of the original few-shot malware instance G_o .

3.3.4 Direct System Calls Attack. To evade sandbox surveillance, more and more malware uses direct system calls to evade API hooks. In general, new malware variants generated by such methods do not call the APIs inside ntdll.dll, so the sandboxes or monitors fail to perceive the malicious activity [18]. To accomplish this, we propose a direct system call attack to generate a practical augmented instance for few-shot malware. Concretely, we remove

some key APIs (e.g., NtAdjustPrivilegesToken, NtWriteVirtualMemory, NtDeleteValueKey, and so on) from the original malware behavior events to perform a direct system call attack. In this way, we obtain the fourth kind of augmented instance $G_{p.4}^o = (\mathcal{V} - \mathcal{V}_{api})$, $\mathcal{E} \subseteq (\mathcal{V} - \mathcal{V}_{api}) \times (\mathcal{V} - \mathcal{V}_{api})$, $\mathbf{S}_{\mathcal{V} - \mathcal{V}_{api}})$ of the original few-shot malware instance G_o .

3.3.5 Obfuscation Attack. Another variant generation method is obfuscation attack, which employs code obfuscation techniques to conceal the original malicious behavior with semantically equivalent but different behavior, thus automatically mistaking similar malware samples within one family for samples from a different family [6]. For example, the malicious API operation CopyFileEx shown in Figure 5(e) can be replaced with several benign or sensitive API operations, including NtOpenFile, NtReadFile, and NtWriteFile.

Specifically, inspired by [34], we propose two obfuscation attacks to generate practical augmented instances for few-shot malware: (1) replace an API call sequence with its equivalent, and (2) insert redundant data flow dependent API calls. In addition, our presented obfuscation attacks can ensure that the graph editing distance [7] between the original malware instance and the augmented instance is as large as possible without affecting the semantics, which is more conducive to promoting the performance of contrastive learning.

Formally, the distance between the original malware instance G_o and the fifth kind of augmented instance $G_{p.5}^o = (\mathcal{V} + \mathcal{V}_{api})$, $\mathcal{E} \subseteq (\mathcal{V} + \mathcal{V}_{api}) \times (\mathcal{V} + \mathcal{V}_{api})$, $S_{\mathcal{V} + \mathcal{V}_{api}})$ is defined as

$$d(G_o, G_{p,5}^o) = 1 - \frac{|mcs(G_o, G_{p,5}^o)|}{max(|G_o|, |G_{p,5}^o|)},$$
(7)

where $mcs(G_o, G_{p,5}^o)$ denotes the maximal common sub-graph of G_o and $G_{p,5}^o$. $|G_o|$ and $|G_{p,5}^o|$ represent the number of nodes in G_o and $G_{p,5}^o$, respectively.

Ultimately, Figure 5 shows five types of augmented instances of the original malware instance; A2-CLM combines each augmented instance and the original instance into a positive pair, which takes the form ($G_o, G_{p.m}^o$). Moreover, A2-CLM randomly chooses the software instance (e.g., benign software) from the rest of the software types as the negative pair, which forms ($G_o, G_{q.n}^o$).

3.4 Contrastive Learning-based Malware Detection

A properly contrastive discriminator will act on multiple positive and negative instances pairs, which detects few-shot malware by gradually learning the "distinguishable" information of different instance pairs in a self-supervised manner. Notably, to answer *Issue*₃, A2-CLM contrasts the graph-level representations of various instance pairs. As shown in Figure 4(c), A2-CLM holds out to capture the similarity between the original malware instance G_o and the adversarial augmented instance G_p , simultaneously, capture the dissimilarity between G_o and the sampled negative instance G_q .

⁶³² Concretely, in this subsection, we first employ graph attention ⁶³³ networks (GATs)[51], a powerful graph neural network that has ⁶³⁴ been shown to be superior to GCN [26] and GraphSAGE [21], to ⁶³⁵ learn the graph-level representations of each pair of contrastive ⁶³⁶ instances. Formally, given the original malware instance G_0 , m⁶³⁷ adversarial augmented positive instances set G_p^o , and n sampled ⁶³⁸ negative instances set G_Q^o , we implement three graph encoders, GAT_o , GAT_p , and GAT_q , to generate the comprehensive representations of the contrastive instance pairs through the following steps:

1) Aggregate node-level representation \mathbf{h}_{Tar} : We first acquire the node-level representations \mathbf{h}_{Tar} of the target process node *Tar* in *G*_o by iteratively aggregating its own features with those of its important neighbors. Formally, the attention weight $\alpha_{Tar,Nei}^{(i)}$ of the neighbor node *Nei* can be defined as:

$$\alpha_{Tar,Nei}^{(i)} = \frac{exp(LeakyReLU(\mathbf{W}^{T}[X_{Tar}, X_{Nei}] + \mathbf{b}))}{\sum_{Nei' \in N_{Tar}^{(i)}} exp(LeakyReLU(\mathbf{W}^{T}[X_{Tar}, X_{Nei}] + \mathbf{b}))}, \quad (8)$$

where X_{Tar} and X_{Nei} are the feature vectors of node *Tar* and *Nei*. $N_{Tar}^{(i)}$ is the neighborhood of the process node *Tar* guided by metagraph M_i . Then, the *k*-th layer of the node-level aggregator is:

$$\mathbf{h}_{Tar}^{(i)\,(k)} = MLP^{(k)}\,((1+\epsilon^{(k)})\mathbf{h}_{Tar}^{(i)\,(k-1)} + \sum_{Nei\in N_{Tar}^{(i)}} \alpha_{Tar,Nei}^{(i)}\mathbf{h}_{Nei}^{(i)\,(k-1)}),\tag{9}$$

where $k \in \{1, 2, ..., K\}$ denotes the index of the layer, $\boldsymbol{h}_{Tar}^{(i)(k-1)}$ and $\boldsymbol{h}_{Nei}^{(i)(k-1)}$ are the node-level representations of target process node *Tar* and corresponding neighbor node *Nei* at the (*k*-1)-th layer, respectively. ϵ_k is a trainable balance parameter. Hence, the full node-level representation of *Tar* guided by meta-graph M_i is:

$$\mathbf{h}_{Tar}^{(i)} = CONCAT([\mathbf{h}_{Tar}^{(i)(k)}]_{k=1}^{K}).$$
(10)

2) Aggregate graph-level representation h_{G_o} : We then aspire to aggregate different node representations into graph embedding space. Similarly, to evaluate the significance of different meta-graphs, we insist on computing the meta-graph attention weight θ_i of each M_i and obtaining the comprehensive graph-level representation h_{G_o} of the target few-shot malware. Formally,

$$\theta_{i} = \frac{exp(\sigma(\mathbf{b}[\mathbf{W}_{b}\mathbf{h}_{Tar}^{(i)}\|\mathbf{W}_{b}\mathbf{h}_{Tar}^{(j)}]))}{\sum_{g \in |M|} exp(\sigma(\mathbf{b}[\mathbf{W}_{b}\mathbf{h}_{Tar}^{(i)}\|\mathbf{W}_{b}\mathbf{h}_{Tar}^{(g)}]))}, \qquad (11)$$

$$\mathbf{h}_{G_o} = \sum_{i=1}^{|M|} \theta_i \times \mathbf{h}_{Tar}^{(i)},\tag{12}$$

where $i \neq j \in \{1, ..., |M|\}$, and σ is the activation function. *b* is the weight vector from the input layer to the hidden layer of the neural network, and W_b is the corresponding weight matrix.

Empirically, we implement a non-linear projection head [10] to the graph-level representation h_{G_o} before computing the pair-wise similarity, which is calculated by:

$$\mathbf{z}_{G_o} = MLP(\mathbf{h}_{G_o}). \tag{13}$$

Ultimately, we keep a mini-batch B_o of n negative instances $(G_{q,1}^o, \dots, G_{q,n}^o)$ drawn at random from the rest of the software families and a positive instance G_p^o . From a dictionary look-up perspective, we aim to identify the unique pair of positive instances (denoted by (G_o, G_p^o)) in B_o , and the loss function InfoNCE [36] is defined as:

$$l_{o,p} = \frac{exp(sim(\mathbf{z}_{G_o}, \mathbf{z}_{G_p^o})/\tau)}{cup(sim(\mathbf{z}_{G_o}, \mathbf{z}_{G_p^o})/\tau)}, \quad (14)$$

$$exp(sim(\mathbf{z}_{G_o}, \mathbf{z}_{G_p^o})/\tau) + \sum_{d=1}^{n} exp(sim(\mathbf{z}_{G_o}, \mathbf{z}_{G_{q,d}^o})/\tau)$$

2023-01-18 06:12. Page 6 of 1-14.

745

746

747

748

Algorithm 1 The Overall Procedure of A2-CLM Input: A sensitivity heterogeneous graph of the target malware instance_o: $G_o = (A_o, S_o)$, Adversarial augmentations: \mathcal{H}^{PGD} \mathcal{H}^{mask} , \mathcal{H}^{sample} , \mathcal{H}^{DSC} , $\mathcal{H}^{obfuscation}$, Encoders: GAT_o , GAT_p, GAT_q, Projection heads: MLP_o, MLP_p, MLP_q, m, n; **Output:** Trained GAT_o, GAT_p, GAT_q, MLP_o, MLP_p, MLP_q; 1: $\mathbf{G}_{\mathbf{p}}^{\mathbf{o}} = (G_{p,1}^{o}, G_{p,2}^{o}, \cdots, G_{p,m}^{o}) = \mathcal{H}^{PGD}(G_{o}) \cup \mathcal{H}^{mask}(G_{o})$ $\cup \mathcal{H}^{sample}(G_{o}) \cup \mathcal{H}^{DSC}(G_{o}) \cup \mathcal{H}^{obfuscation}(G_{o});$ 2: $\mathbf{G}_Q^o = (G_{q,1}^o, G_{q,2}^o, \cdots, G_{q,n}^o)$ = sampling the negative instances from the rest of software families; 3: for $\{G_{p,a}^o\}_{a=1}^m \in \mathbf{G}_P^o$ do $B_o = G_{p.a}^o \cup G_O^o;$ 4: $\mathbf{h}_{G_o} = GAT_o(\widetilde{G_o});$ 5: 6: $\mathbf{z}_{G_o} = MLP_o(\mathbf{h}_{G_o});$ $\mathbf{h}_{G_{p,a}^o} = GAT_p(G_{p,a}^o);$ 7: $\mathbf{z}_{G_{p,a}^{o}} = MLP_p(\mathbf{h}_{G_{p,a}^{o}});$ 8: for $\{G_{q,d}^o\}_{d=1}^n \in B_o \setminus \{G_{p,a}^o\}$ do 9: $\mathbf{h}_{G_{q.d}^o} = GAT_q(G_{q.d}^o);$ $\mathbf{z}_{G_{q.d}^o} = MLP_q(\mathbf{h}_{G_{q.d}^o});$ 10: 11: end for 12: Computing *l*_{o,p.a} by using *Eq.* 14; 13: 14: end for 15: **for** a = 1 to m **do** $\mathcal{L} = \frac{1}{m} \sum_{a=1}^{m} l_{o,p.a};$ 16: 17: end for 18: Updating I_0 by maximizing \mathcal{L} with backpropagation; 19: $I_p = \lambda_1 * I_p + (1 - \lambda_1) * I_o;$

20: $I_{q} = \lambda_{2} * I_{q} + (1 - \lambda_{2}) * I_{o};$

21: return GAT_o , GAT_p , GAT_q , MLP_o , MLP_p , MLP_q

where z_{G_o} , $z_{G_p^o}$, and $z_{G_{q,d}^o}$ denote the low-dimensional representations of G_o , G_p^o , and $G_{q,d}^o$ after GAT encoders and non-linear projection heads, respectively. τ denotes a preset temperature parameter. Hence, the final loss L is computed across all positive and negative instance pairs, and it is formalized as:

$$\mathcal{L} = \frac{1}{m} \sum_{p=1}^{m} l_{o,p}.$$
 (15)

The contrastive loss is then used to train the graph encoders GAT_o , GAT_p , GAT_q , as well as the projection heads MLP_o , MLP_p , MLP_q . Inspired by the momentum strategy [24], we tactfully finetune the parameters I_o of GAT_o or MLP_o by backpropagation and then momentum-based update the rest parameters of GAT_p (or MLP_p) and GAT_q (or MLP_q) by utilizing the I_o when training multiple graph encoders and projection heads. The pseudocode of A2-CLM is depicted in Algorithm 1.

4 EXPERIMENTS

In this section, we conduct ample experiments to show the effectiveness of A2-CLM on sufficient malware detection tasks and few-shot
malware detection tasks. We first introduce the four datasets used
for experiments and the experiment setup. Then, we demonstrate
the experimental results, including the comparison of performance,
2023-01-18 06:12. Page 7 of 1–14.

parameter sensitivity, unknown malware detection, ablation study, and robustness against packed malware.

4.1 Dataset and Baseline Methods

4.1.1 Dataset. We evaluate A2-CLM on four real-world malware benchmark datasets, including *BIG 2015* [41], *Ember* [2], *API Call Sequences* [42], and *ACT-KingKong* [29], which are widely used in recent malware detection research. Detailed statistics are shown in Table 2, and the detailed descriptions are given as follows:

- **BIG 2015** contains 10,868 malware files from 9 malware families and various features (such as function calls, strings, etc.) extracted from the binary by the IDA disassembler tool.
- **Ember** is a realistic dataset with 50% malicious software and 50% benign software that contains eight groups of raw features from 140,000 PE files.
- API Call Sequences includes the first 100 API sequences of 37,784 malware samples and 1,079 benign samples that are collected in a sandboxed environment, which is constantly used in Kaggle competitions and dynamic detection research.
- ACT-KingKong contains execution reports of 8,494 malicious files and 3,042 benign files from Mar 2019 to Oct 2019, and each report contains 8 types of malware objects, including processes, files, networks, memories, registries, systems, mutexes, and attributes. To identify few-shot malware from different families, we submitted the hash value of each file to VirusTotal¹ and counted 102 distinct malware families.

For all datasets, we randomly divided all categories into 6:2:2 for the training set, validation set, and test set, respectively.

4.1.2 Baseline Methods. We make comparisons with the following state-of-the-art baselines:

- MalConv [40] is a CNN-based detection model that can learn the spatial features between the byte sequences of malware.
- CNN+BPNN [64] is a hybrid framework that employs CNN and BPNN to extract opcode features and API features.
- MatchGNet [55] is a GNN-based model that characterizes the execution events of malware into a heterogeneous graph and extracts metapath-based features to detect malware.
- MG-DVD [29] is a dynamic detection framework that incrementally learns graph embedding by utilizing the overlapping information of adjacent sliding windows.
- API+AAE [37] is a generative model that proposes an adversarial auto-encoder (AAE) for malware detection.
- GraphCL [63] is a pre-training framework that uses subgraph instance discrimination to distinguish between similar and dissimilar few-shot instances.
- GACL [47] is a GCN-based model that adopts adversarial learning and contrastive learning.

4.2 Experimental Settings

We train A2-CLM on a machine with a 16 cores Intel(R) Core(TM) i7-6700 CPU @3.40 GHz with 64 GB RAM and 4×NVIDIA Tesla K80 GPU. All of the experiments developed with Python 3.6 are executed on the TensorFlow-GPU framework supported by Ubuntu

755

¹https://www.virustotal.com.

Table 2: Statistics of The Four Datasets

_													872
	Dataset			Netw	873								
-	BIG 2015	Ramnit 1,541	Lollipop 2,478	Kelihos_ver3 2,942	Vundo 475	Simda 42	Tracur 751	Kelihos_ver1 398	Obfuscator.ACY 1,228	Gatak 1,013	Avg. # Node 153.3	Avg. # Degree 1.04	874 875 - 876
_	API Call Sequences	Trojan 12,824	Downloader 6,560	Virus 5,522	Spyware 5,897	Adware 4,449	Dropper 945	Worm 808	Backdoor 779	Benign 1,079	Avg. # Node 84.1	Avg. # Degree 1.29	
-	Ember	Malware 69,860	Benign 70,140	-	-	-	-	-	-	-	Avg. # Node 16.8	Avg. # Degree 1.84	879 880
-	ACT-KingKong (# Family)	Trojan 4,536 42	Virus 1,606 17	Worm 842 20	Backdoor 660 12	Downloader 394 4	Ransom 338 3	Dropper 118 4	Benign 3,042 1	- - -	Avg. # Node 23.7 -	Avg. # Degree 3.61 -	881 882 883

Table 3: Performance on Malware Detection

Method	AC	Γ-KingK	ong da	ntaset	Ember dataset			BIG 2015 dataset			API Call Sequences dataset					
	Recall	Precision	ACC	F1-score	Recall	Precision	ACC	F1-score	Recall	Precision	ACC	F1-score	Recall	Precision	ACC	F1-score
MalConv [40]	83.32	90.85	84.31	86.92	90.32	92.68	91.55	91.48	95.95	97.28	96.15	96.61	80.58	81.19	80.64	80.88
CNN+BPNN [64]	87.36	91.95	88.29	89.60	92.88	93.52	93.23	93.20	97.26	97.94	97.31	97.60	83.71	84.09	83.73	83.90
MatchGNet [55]	91.37	93.72	91.71	92.53	94.03	96.48	95.35	95.24	97.51	98.02	97.55	97.76	86.82	87.13	86.85	86.97
MG-DVD [29]	96.51	98.16	97.63	97.33	94.87	97.02	95.94	95.93	97.83	98.44	97.83	98.13	86.97	88.28	86.99	87.62
API+AAE [37]	90.28	91.93	90.29	91.10	92.95	95.29	94.16	94.11	96.15	96.71	96.18	96.43	82.66	84.07	83.97	83.36
GraphCL [63]	94.46	94.96	94.47	94.71	93.76	94.83	93.97	94.29	97.54	98.06	97.58	97.80	85.23	85.54	85.23	85.38
GACL [47]	97.35	97.73	97.68	97.54	96.62	97.56	96.69	97.09	98.22	98.43	98.21	98.32	88.15	88.72	88.19	88.43
A2-CLM (ours)	98.87	99.04	98.87	98.95	99.21	99.66	99.28	99.43	99.69	99.85	99.70	99.77	94.22	95.06	94.25	94.64
% Improvement	1.52%	1.31%	1.19%	1.41%	2.59%	2.10%	2.59%	2.34%	1.47%	1.42%	1.49%	1.45%	6.07%	6.34%	6.06%	6.21%

16.0.4 operating system. We measure the performance of A2-CLM in terms of recall, precision, ACC, F1-score, and AUC.

We utilize Adam [25] for optimization with the learning rate of 0.005, decay of 0.00001, mini-batch size of 64, temperature $\tau = 0.07$, embedding size of 128, number of layers of GAT to 4, and momentum $\lambda_1 = \lambda_2 = 0.99$.

4.3 Few-shot Malware Detection Results

4.3.1 *Effectiveness Evaluation.* In this subsection, we evaluate the detection performance of A2-CLM on the sufficient malware samples tasks as well as the few-shot malware tasks. We run our proposed framework 10 times and report the average results in Table 3 and Table 4. The experimental results show that our proposed A2-CLM outperforms all baseline methods in terms of all evaluation metrics, especially in the 1-shot task and 10-shot task. In fact, the improvement of A2-CLM can be attributed to the following traits:

First, compared with the feature-based supervised learning detection methods, such as MalConv and CNN+BPNN, our proposed A2-CLM achieves more than 2.39%~10.58% improvement in terms of ACC on the sufficient malware samples tasks and more than 33.87%~47.62% improvement in terms of ACC on the 1-shot mal-ware tasks. These experimental results mainly contribute to the fact that A2-CLM not only models the various malware objects and their interactions into heterogeneous graphs to capture the context structure semantics of few-shot malware but also employs graph

attention networks (GATs) to generate the fine-grained graph-level representations, which is beneficial to improving the detection performance of A2-CLM.

Second, on sufficiently large malware sample tasks, the detection performances of the existing graph-based supervised learning malware detection methods, such as MatchGNet and MG-DVD, are close to that of A2-CLM. This is because they ingeniously leverage graph neural networks (GNNs) to capture the high-order semantic information from a large quantity of malware samples, which can better express the evolving patterns of the malware. They do poorly on 1-shot tasks, however, because they rely on a large corpus of labeled samples to train the model in a supervised manner. Differently, our proposed A2-CLM no longer concentrates on labeling information but is equipped with the capability to learn more discriminative and robust few-shot malware fingerprints by self-supervised contrastive learning.

Third, compared with the most relevant self-supervised works involving API+AAE, GraphCL, and GACL, the advantages of A2-CLM are twofold. On the one hand, API+AAE only extracts the isolated API features, and its detection performance heavily depends on the generated adversarial samples and whether they contain sufficient detail. Contrarily, A2-CLM is capable of recognizing few-shot malware by investigating the approximate discriminative patterns based on the semantically rich sensitivity heterogeneous graph instances. On the other hand, although GraphCL and GACL

	ACT-KingKong dataset				Ember dataset			BIG 2015 dataset				API Call Sequences dataset				
Method	1-shot		10-shot		1-shot		10-shot		1-shot		10-shot		1-shot		10-shot	
	ACC	F1-score	ACC	F1-score	ACC	F1-score	ACC	F1-score	ACC	F1-score	ACC	F1-score	ACC	F1-score	ACC	F1-score
MalConv [40]	38.24	38.71	47.36	47.42	34.55	34.59	42.16	42.66	37.64	38.09	45.88	45.85	32.86	32.90	45.37	45.63
CNN+BPNN [64]	43.85	43.89	53.05	53.11	35.72	35.78	44.37	44.36	40.91	41.28	49.63	49.61	39.28	39.75	51.66	51.71
MatchGNet [55]	50.12	50.58	57.19	57.15	40.31	40.42	50.08	50.23	46.29	46.25	53.18	53.57	47.43	47.45	57.19	57.28
MG-DVD [29]	52.50	52.59	61.77	61.73	44.27	44.71	51.82	52.09	48.53	48.50	55.92	55.95	48.52	48.69	60.74	60.72
API+AAE [37]	64.63	64.89	69.43	69.42	50.68	50.72	55.23	55.21	60.74	60.68	64.51	64.88	60.94	61.14	69.25	69.24
GraphCL [63]	67.71	67.86	71.28	71.35	60.83	61.59	64.75	64.77	68.16	68.19	71.35	71.41	63.66	63.61	70.83	70.85
GACL [47]	80.59	80.63	82.81	82.84	74.65	74.69	78.66	78.61	77.57	77.72	80.24	80.25	68.57	68.62	77.06	77.12
A2-CLM (ours)	91.47	91.54	93.74	93.89	82.44	82.48	87.19	87.15	86.81	86.79	89.47	89.52	73.15	73.22	80.58	80.65

Table 4: Performance on Few-shot Malware Detection

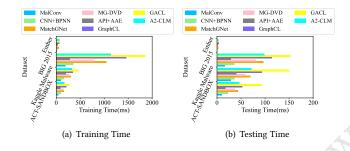


Figure 6: Time efficiency comparison on four datasets.

can provide promising detection frameworks in a self-supervised contrastive learning, they only investigate oversimplified data augmentations for homogeneous graphs because they ignore nonlinear heterogeneous dependencies and lack practical malware data augmentation, degrading the few-shot malware detection performance. On the contrary, A2-CLM designs five insightful adversarial heterogeneous graph augmentations that make full use of adversarial attacks and expert knowledge, enhancing the effectiveness of fewshot malware detection.

4.3.2 *Efficiency Evaluation.* Here we study the time efficiency of A2-CLM processing each sample on four datasets. The comparison results are shown in Figure 6. We make two crucial observations.

First, from Figures 6(a-b), we can see that A2-CLM is consistently faster than the existing homogeneous graph contrastive learning models (i.e., GraphCL and GACL) over all datasets. The reason for efficiency improvement is attributed to A2-CLM utilizing metagraph structures to guide the walk and generate positive instances rather than uniformly sampling a lot of noise in GraphCL and GACL, which is capable of reducing the walking cost and training cost. Second, Figures 6(a-b) also show the time overhead of the feature-based detection methods (i.e., MalConv, CNN+BPNN, and API+AAE) is significantly less than that of graph-based methods (i.e., MatchGNet, MG-DVD, GraphCL, GACL, and A2-CLM) in all datasets because they do not need to consider the complex graph structure involved with various types of malware entities 2023-01-18 06:12. Page 9 of 1-14.

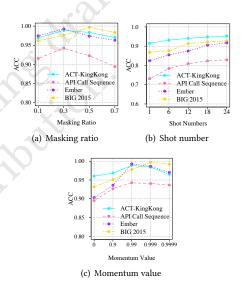


Figure 7: Performance change of A2-CLM with major parameters.

and interactive relationships, which empirically proves that the simpler the model, the lower the time complexity.

4.4 Parameter Sensitivity

In this subsection, we investigate the sensitivity of four major parameters on the performance of A2-CLM, including the masking ratio of L_m (*i.e.*, *r*), the shot number of samples (*i.e.*, *n-shot*), the number of PGD attacks (*i.e.*, *k*), and the momentum value (*i.e.*, λ).

4.4.1 *Effect of Masking Ratio r.* We first explore the significance of attribute masking ratio *r* for the A2-CLM framework. As depicted in Figure 7(a), with the masking ratio *r* growing, the ACC value first steadily rises, which can be attributed to masking more values in the sensitivity attribute matrix, which would produce more robust positive instances for few-shot malware contrastive learning. Additionally, with the masking ratio growing, the improvement of ACC in Figure 7(a) is within a certain range, which is related to the

Conference acronym 'XX, June 03-05, 2018, Woodstock, NY

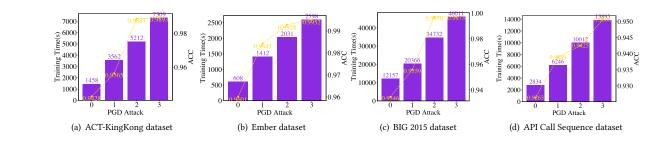


Figure 8: The performance of A2-CLM with different numbers of PGD attacks.

Table 5: Performance on Unknown Malware Detection

Method	$D_{known}=D_{unknown}=50\%$ of the software famil							
	Recall	Precision	ACC	F1-score	AUC			
MalConv [40]	75.61	75.98	75.68	75.94	73.32			
CNN+BPNN [64]	79.64	80.35	79.73	79.99	77.54			
MatchGNet [55]	85.25	85.92	85.25	85.58	82.91			
MG-DVD [29]	86.44	87.15	86.53	86.79	84.87			
API+AAE [37]	87.28	88.10	87.34	87.69	85.95			
GraphCL [63]	90.67	90.92	90.68	90.79	88.03			
GACL [47]	92.06	93.13	92.11	92.59	89.28			
A2-CLM	95.19	95.74	95.37	95.46	93.30			

sparsity of the attribute matrix of the samples, so we experimentally select the masking ratio r at 30% for effectiveness consideration.

4.4.2 Effect of The Shot Number n. We also investigate the im-pact of shot number *n* on the performance of A2-CLM. Figure 7(b) presents the detection accuracy of A2-CLM when gradually increas-ing the shot number *n* on different datasets. With more samples included in each type of all datasets, the accuracy increases obvi-ously, as expected. Particularly, there is a 3.76%, 5.91%, 9.76%, and 10.29% increment of accuracy when the shot number is increased from 1 to 10 in the ACT-KingKong dataset, BIG 2015 dataset, Em-ber dataset, and API Call Sequence dataset, respectively, which attributes to more shots included in each type and means the proposed A2-CLM can learn more distinguishable information from more instances to help distinguish new malware. In addition, as the shot number increases, the detection performance of A2-CLM becomes more and more gentle, indicating that A2-CLM can get very excellent performance by adding a small number of samples.

4.4.3 Effect of The Momentum Value λ . We further study the effect of the different momentum values in the proposed A2-CLM frame-work. Momentum λ plays an important role in training efficient contrastive learning. Figure 7(c) shows the detection accuracy with different momentum values on four datasets. It is worth noting that a larger momentum value brings better performance, which shows that the more stable and consistent the evolution of λ_1 and λ_2 , the better the performance. As shown in Figure 7(c), we can find that

an appropriate value can achieve the desired performance. Specifically, the best performance is reached when λ =0.99 on the API Call Sequence dataset, Ember dataset, and ACT-KingKong dataset.

4.4.4 Effect of The Number of PGD Attacks k. The PGD attacks have a strong influence on generating realistic and robust contrastive instances. As shown in Figures 8(a-d), the ACC increases significantly as k increases, which can be attributed to more PGD attacks; more attribute-level adversarial instances can be obtained. However, the higher the number of PGD attacks, the higher the training cost. That is, the A2-CLM's training time almost doubles for each additional PGD attack. As a result, we use two PGD attacks to maintain the trade-off between A2-CLM's effectiveness and efficiency.

4.5 Unknown Malware Detection

This subsection focuses on evaluating A2-CLM for unknown malware detection. To simulate unknown malware instances in the wild or unseen new families, we randomly split all samples from the ACT-KingKong dataset into two sets: $D_{known} = 50\%$ of the software families (i.e., 52 families), $D_{unknown} =$ the remaining 50% of the software families (i.e., 51 families). Moreover, to ensure that each family has been in the unknown set as far as possible, we employ *k*-fold cross-validation to evaluate our A2-CLM and report the average experimental results.

We report the average detection performance of all 8 methods on the unknown malware detection task in Table 5. All evaluation metrics of A2-CLM outperform the state-of-the-art methods. Concretely, the accuracy of A2-CLM is at least 3.26% better than baseline methods, which is attributed to A2-CLM leveraging adversarial augmentation-based contrastive learning to perform well on unknown families by capturing the matching patterns and mismatching patterns via its intrinsic discriminative mechanism. On the contrary, existing supervised learning methods, especially featurebased detection methods, suffer a significant drop in detection performance when faced with unknown families or unknown malware because they strongly rely on known fingerprints and blacklists, which cannot handle samples that are outside the training set.

4.6 Ablation Study

4.6.1 Sensitivity Grading Method. We first study the contribution of the sensitivity grading method on A2-CLM. As shown in Figure 9, the detection performance of A2-CLM is slightly superior to that of its variant model, A2-CLM no SG, on all datasets, confirming that 2023-01-18 06:12. Page 10 of 1–14.

A2-CLM : Few-shot Malware Detection Based on Adversarial Heterogeneous Graph Augmentation

Conference acronym 'XX, June 03-05, 2018, Woodstock, NY

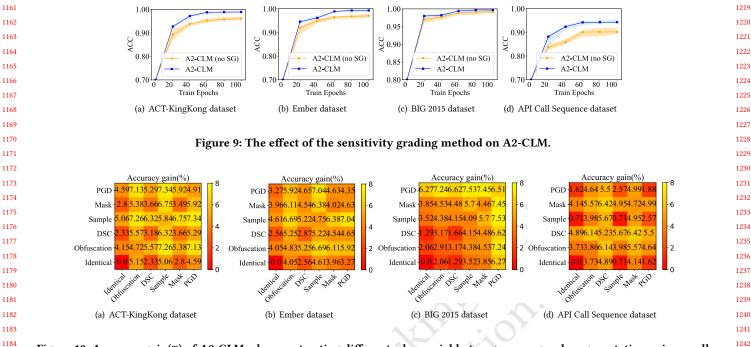


Figure 10: Accuracy gain(%) of A2-CLM when contrasting different adversarial heterogeneous graph augmentation pairs on all datasets. "Identical" stands for a no-augmentation. The lighter color indicates better performance gains.

the security semantics implicit in run-time behavior are beneficial
to boosting the detection capability of A2-CLM. Furthermore, the
varying degrees of sensitivity allow the few-shot malware detection
results to be interpreted.

4.6.2 Adversarial Heterogeneous Graph Augmentation. We then as-sess the role of different adversarial heterogeneous graph augmen-tations in our A2-CLM framework. As illustrated in Figures 10(a-d), we can discover that without any data augmentation in the con-trastive learning, it is not helpful for the downstream few-shot mal-ware detection tasks, judging from the value 0 of the "Identical" pair. In contrast, from the top rows or the right columns in Figures 10(a-d), we believe that composing different adversarial heterogeneous graph augmentations can enhance the detection performance. Con-cretely, when we composed "Sample" and "PGD", the maximum accuracy gains were 7.34%, 7.04%, and 7.53% for the ACT-KingKong dataset, Ember dataset, and BIG 2015 dataset, respectively. Similarly, when we composed "DSC" and "Mask", the maximum accuracy gain was 6.42% for the API Call Sequence dataset. These findings prove that applying the same type of heterogeneous graph data augmen-tations does not bring out the best detection performance; however, by composing different types of adversarial heterogeneous graph augmentations, especially at the structure-level and attribute-level, the proposed A2-CLM can reach the best detection performance, which avoids the learned representations overfitting.

4.6.3 Meta-graph. Finally, we investigate the impact of various
meta-graphs on the performance of few-shot malware detection
by gradually incorporating meta-graphs into our A2-CLM. In Figure 11, we can observe that by incorporating more meta-graphs,
the ACCs of A2-CLM on all datasets are higher, which empirically
2023-01-18 06:12. Page 11 of 1–14.




Figure 11: Performance change of A2-CLM when gradually incorporating meta-graphs in terms of ACC.

proves that diverse meta-graphs are capable of capturing the unique semantic information and helping capture the intrinsic malicious patterns of few-shot malware. Particularly, we can find that when adding M_1 , M_4 , and M_6 , A2-CLM has a significant boost in the ACT-KingKong dataset; a similar situation happens when we add M_1 and M_3 in the API Call Sequence dataset. Additionally, the detection performance has a slight improvement in the BIG 2015 dataset and the Ember dataset, which is attributed to the fact that the malware heterogeneous graph instances in these two datasets have fewer structures that satisfy the pre-defined meta-graphs, making it difficult to reflect the advantages of meta-graphs in A2-CLM.

4.7 Packed Malware

Using the ACT-SANDBOX dataset's encountered packed malware, we tested A2-CLM's robustness against packers. As shown in Table 6, we consider four types of packers, whose complexity ranges

1278

1279

1280

1281

1282

1283

1284

1285

1298

1299

1300

1301

1316

1317

1318

1319

1320

1321

Table 6: Performance on Packed Malware Detection

Packer	Packer Type	# Malware	ACC
UPX	Type-I	176	0.989
BobSoft Mini Delphi	Type-I	73	0.977
ASPack	Type-III	84	0.974
Armadillo	Type-VI	138	0.956

1286 from Type-I to Type-VI [16]. We see that A2-CLM can unpack and 1287 analyze samples packed with the common packers (i.e., UPX, Bob-1288 Soft Mini Delphi, ASPack, and Armadillo), regardless of the Type-I 1289 packers that can be easily unpacked only using a single unpacking 1290 routine or the Type-VI packers that can be unpacked using a multi-1291 layer routine. Hence, we believe that A2-CLM is robust enough 1292 to enable a large-scale study of packed malware. However, some 1293 packers use virtualization [50] or repackaging [28, 43] technologies 1294 to generate complex variants by converting software into bytecode 1295 and evading sandbox detection. Consequently, A2-CLM cannot han-1296 dle the virtualization and repackaging of malware variants, which 1297 account for a tiny fraction of packed malware [50].

5 RELATED WORK

5.1 Malware Detection

The research on malware detection mostly focuses on supervised 1302 learning, which leverages deep learning and even graph neural 1303 networks to extract various static or dynamic fingerprint features 1304 of malware. Their successes depend on handling a large number of 1305 labeled samples. Concretely, Tian et al. [49] first adopted structured 1306 heterogeneous information networks (HINs) for malware detec-1307 tion and then designed a similarity-based approach to detect the 1308 malware. Wang et al. [55] designed MatchGNet, where the simi-1309 larities between the target malware and all benign samples can be 1310 measured by leveraging meta-path-based graph representations. 1311 Recently, Liu et al. [29] attempted to investigate the real-time detec-1312 tion framework based on the sliding window, which can effectively 1313 and efficiently defend against malware attacks with two dynamic 1314 walk-based heterogeneous graph learning methods. 1315

However, the aforementioned methods not only ignore the security semantics implicit in run-time behavioral parameters but also heavily depend on a large corpus of labeled samples, limiting the capability of few-shot malware detection.

5.2 Few-shot Malware Classification

1322 Research on few-shot malware classification is still in its infancy. Bai et al. [5] adopted a siamese-network method to identify the 1323 1324 few-shot Android malware, which extracted three types of syntac-1325 tic features and trained a multi-layer perceptron (MLP). Wang et al. [53] proposed a few-shot malware dynamic analysis approach 1326 based on meta-learning, which has the ability to classify novel 1327 malware families that have never met. To solve the one-shot mal-1328 ware outbreak, Park et al. [37] developed the generative adversarial 1329 auto-encoder (AAE) [33] for malware detection. 1330

However, the aforementioned few-shot malware classification
 methods have certain flaws. Firstly, the meta-learning-based classi fication method is essential to hold the memory of the previously

Trovato et al.

learned samples, which undoubtedly causes catastrophic forgetting and new data over-fitting; Secondly, the generative model heavily concentrates on each detail of the sample, which would cause poor detection performance once the generated adversarial sample did not contain enough information for matching. Conversely, our proposed A2-CLM designs heterogeneous graph contrastive learning to conquer the aforementioned limitations in few-shot malware classification, which is capable of recognizing new few-shot malware by investigating only the approximate discriminative patterns instead of sufficient detail.

5.3 Graph Contrastive Learning

Graph contrastive learning has been successfully applied to many tasks [31, 59]. For example, DGI [52] first attempted to extend the Deep InfoMax in CV to the graph data, which implemented a graph convolutional network (GCN) as the encoder and maximized the mutual information between input and output. Unlike DGI, which targets learning node-level representation, Sun et al. [45] intended to maximize the mutual information between graph-level representations. Inspired by what CMC has done to improve Deep InfoMax, Hassani et al. [23] presented a contrastive multi-view representation learning method for graph data that adopts graph diffusion to yield positive sample pairs. Qiu et al. [39] pioneered the use of instance discrimination for graph pre-training. They utilized random walks with restart (RWR) to generate independent subgraphs as instances and calculated the InfoNCE [36] loss, which is friendly to large-scale graphs. You et al. [63] believed that node neighborhood reconstruction is a local-global contrast and that emphasizing neighborhood information over structural information would destroy structural information. Therefore, they proposed four augmentation methods based on homogeneous graphs to produce the positive samples, which achieve better performance on dissimilar datasets.

However, the existing data augmentation of the aforementioned graph contrastive learning methods emphasizes generating augmented instances for homogeneous graphs, which are feeble for malware heterogeneous graphs due to their neglecting the heterogeneous dependencies of various malware entities. To address this problem, our A2-CLM proposes to generate more practical contrastive pairs by investigating five types of adversarial heterogeneous graph augmentation, which is beneficial to improving the model's robustness and enhancing the effectiveness of few-shot malware detection.

6 CONCLUSION

In this paper, we propose a novel few-shot malware detection model named A2-CLM, which overcomes the label scarcity issue by implementing self-supervised graph contrastive learning. A2-CLM combines sensitivity heterogeneous graphs and adversarial data augmentations to detect malware efficiently and robustly. Our evaluation has verified the superiority of our proposed A2-CLM in identifying few-shot malware tasks.

REFERENCES

 Sahar Abdelnabi, Katharina Krombholz, and Mario Fritz. 2020. VisualPhishNet: Zero-Day Phishing Website Detection by Visual Similarity. In Proceedings of the 1387

1388

1389

1390

1391

1452

1453

1454

1455

1456

1457

1458

1459

1460

1461

1462

1463

1464

1465

1466

1467

1468

1469

1470

1471

1472

1473

1474

1475

1476

1477

1478

1479

1480

1481

1482

1483

1484

1485

1486

1487

1488

1489

1490

1491

1492

1493

1494

1495

1496

1497

1498

1499

1500

1501

1502

1503

1504

1505

2020 ACM SIGSAC Conference on Computer and Communications Security (CCS '20). 1681–1698.

[2] Hyrum S Anderson and Phil Roth. 2018. Ember: an open dataset for training static pe malware machine learning models. arXiv preprint arXiv:1804.04637 (2018).

1393

1394

1397

1398

1399

1418

1419

1430

- [3] Anshul Arora, Sateesh Kumar Peddoju, and Mauro Conti. 2020. PermPair: Android Malware Detection Using Permission Pairs. *IEEE Trans. Inf. Forensics Secur.* 15 (2020), 1968–1982. https://doi.org/10.1109/TIFS.2019.2950134
- [4] AvTest. 2020. Malware Statistics. https://www.av-test.org/en/statistics/malware/.
 [5] Yude Bai, Zhenchang Xing, Xiaohong Li, Zhiyong Feng, and Duoyuan Ma. 2020.
- Idue Da, Enterteining Ang, Ataobing Er, Entyong Feng, and Davyani Ma. 2020. Unsuccessful story about few shot malware family classification and siamese network to the rescue. In 2020 IEEE/ACM 42nd International Conference on Software Engineering (ICSE). IEEE, 1560–1571.
- [6] Jean-Marie Borello and Ludovic Mé. 2008. Code obfuscation techniques for metamorphic viruses. *Journal in Computer Virology* 4, 3 (2008), 211–220.
- [7] Horst Bunke and Kim Shearer. 1998. A graph distance metric based on the maximal common subgraph. *Pattern recognition letters* 19, 3-4 (1998), 255–259.
- [8] Tanmoy Chakraborty, Fabio Pierazzi, and VS Subrahmanian. 2017. Ec2: Ensemble clustering and classification for predicting android malware families. *IEEE Transactions on Dependable and Secure Computing* 17, 2 (2017), 262–277.
- [9] Li Chen, Mingwei Zhang, Chih-Yuan Yang, and Ravi Sahita. 2017. POSTER: semisupervised classification for dynamic android malware detection. In *Proceedings* of the 2017 ACM SIGSAC Conference on Computer and Communications Security (CCS '17). 2479–2481.
- [10] Ting Chen, Simon Kornblith, Mohammad Norouzi, and Geoffrey Hinton. 2020. A
 simple framework for contrastive learning of visual representations. In *International conference on machine learning*. 1597–1607.
- [11] Xiaohui Chen, Zhiyu Hao, Lun Li, Lei Cui, Yiran Zhu, Zhenquan Ding, and Yongji Liu. 2022. CruParamer: Learning on Parameter-Augmented API Sequences for Malware Detection. *IEEE Transactions on Information Forensics and Security* 17 (2022), 788–803.
- [12] Kevin Clark, Minh-Thang Luong, Quoc V Le, and Christopher D Manning. 2020. Electra: Pre-training text encoders as discriminators rather than generators. arXiv preprint arXiv:2003.10555 (2020).
 - [13] Daniele Cono D'Elia, Emilio Coppa, Federico Palmaro, and Lorenzo Cavallaro. 2020. On the Dissection of Evasive Malware. *IEEE Trans. Inf. Forensics Secur.* 15 (2020), 2750–2765. https://doi.org/10.1109/TIFS.2020.2976559
- [14] Yujie Fan, Shifu Hou, Yiming Zhang, Yanfang Ye, and Melih Abdulhayoglu. 2018. Gotcha-sly malware! scorpion a metagraph2vec based malware detection system. In Proceedings of the 24th ACM SIGKDD International Conference on Knowledge Discovery & Data Mining. 253–262.
- [15] Ruitao Feng, Sen Chen, Xiaofei Xie, Guozhu Meng, Shang-Wei Lin, and Yang Liu. 2021. A Performance-Sensitive Malware Detection System Using Deep Learning on Mobile Devices. *IEEE Trans. Inf. Forensics Secur.* 16 (2021), 1563–1578. https://doi.org/10.1109/TIFS.2020.3025436
- [16] Jonathan Fuller, Ranjita Pai Kasturi, Amit Sikder, Haichuan Xu, Berat Arik, Vivek Verma, Ehsan Asdar, and Brendan Saltaformaggio. 2021. C3PO: Large-Scale Study of Covert Monitoring of C&C Servers via Over-Permissioned Protocol Infiltration. In Proceedings of the 2021 ACM SIGSAC Conference on Computer and Communications Security. 3352–3365.
 - [17] José Gaviria de la Puerta and Borja Sanz. 2017. Using Dalvik opcodes for malware detection on Android. Logic Journal of the IGPL 25, 6 (2017), 938–948.
- [18] H. Gavriel. 2018. Malware Mitigation When Direct System Calls Are Used. https://www.cyberbit.com/blog/endpoint-security/malware-mitigationwhen-direct-system-calls-are-used/.
- [19] Samujjwal Ghosh and Maunendra Sankar Desarkar. 2018. Class Specific TF-IDF Boosting for Short-text Classification: Application to Short-texts Generated During Disasters. In Companion of the The Web Conference 2018 on The Web Conference 2018, WWW 2018, Lyon, France, April 23-27, 2018, Pierre-Antoine Champin, Fabien Gandon, Mounia Lalmas, and Panagiotis G. Ipeirotis (Eds.). ACM, 1629–1637. https://doi.org/10.1145/3184558.3191621
- [20] Jean-Bastien Grill, Florian Strub, Florent Altché, Corentin Tallec, Pierre H
 Richemond, Elena Buchatskaya, Carl Doersch, Bernardo Avila Pires, Zhao han Daniel Guo, Mohammad Gheshlaghi Azar, et al. 2020. Bootstrap your own la tent: A new approach to self-supervised learning. arXiv preprint arXiv:2006.07733 (2020).
- [21] William L Hamilton, Rex Ying, and Jure Leskovec. 2017. Inductive representation learning on large graphs. In *Proceedings of the 31st International Conference on Neural Information Processing Systems*. 1025–1035.
- [22] Weijie Han, Jingfeng Xue, Yong Wang, Lu Huang, Zixiao Kong, and Limin Mao.
 2019. MalDAE: Detecting and explaining malware based on correlation and fusion of static and dynamic characteristics. *computers & security* 83 (2019), 208–233.
- [23] Kaveh Hassani and Amir Hosein Khasahmadi. 2020. Contrastive multi-view representation learning on graphs. In *International Conference on Machine Learning*. PMLR, 4116–4126.
 [24] Keimer He, Hosei Ten, Yangi Wu, Scining Vie, and Bene Cimbid. 2020. Manual Activity and Bene Cimbid. 2020. Manual Activi
- [24] Kaiming He, Haoqi Fan, Yuxin Wu, Saining Xie, and Ross Girshick. 2020. Momentum contrast for unsupervised visual representation learning. In *Proceedings of*
- 1450 2023-01-18 06:12. Page 13 of 1-14.

the IEEE/CVF Conference on Computer Vision and Pattern Recognition. 9729–9738.
 [25] Diederik P Kingma and Jimmy Ba. 2014. Adam: A method for stochastic optimization. arXiv preprint arXiv:1412.6980 (2014).

- [26] Thomas N Kipf and Max Welling. 2016. Semi-supervised classification with graph convolutional networks. arXiv preprint arXiv:1609.02907 (2016).
- [27] Lingpeng Kong, Cyprien de Masson d'Autume, Wang Ling, Lei Yu, Zihang Dai, and Dani Yogatama. 2019. A mutual information maximization perspective of language representation learning. arXiv preprint arXiv:1910.08350 (2019).
- [28] Li Li, Tegawendé F Bissyandé, and Jacques Klein. 2019. Rebooting research on detecting repackaged android apps: Literature review and benchmark. *IEEE Transactions on Software Engineering* 47, 4 (2019), 676–693.
- [29] Chen Liu, Bo Li, Jun Zhao, Ming Su, and Xu-Dong Liu. 2021. MG-DVD: A Real-time Framework for Malware Variant Detection Based on Dynamic Heterogeneous Graph Learning. In Proceedings of the Thirtieth International Joint Conference on Artificial Intelligence, IJCAI-21. 1512–1519.
- [30] Fucheng Liu, Yu Wen, Dongxue Zhang, Xihe Jiang, Xinyu Xing, and Dan Meng. 2019. Log2vec: A heterogeneous graph embedding based approach for detecting cyber threats within enterprise. In Proceedings of the 2019 ACM SIGSAC Conference on Computer and Communications Security (CCS '19). 1777–1794.
- [31] Xiao Liu, Fanjin Zhang, Zhenyu Hou, Li Mian, Zhaoyu Wang, Jing Zhang, and Jie Tang. 2021. Self-supervised learning: Generative or contrastive. *IEEE Transactions* on Knowledge and Data Engineering (2021).
- [32] Aleksander Madry, Aleksandar Makelov, Ludwig Schmidt, Dimitris Tsipras, and Adrian Vladu. 2017. Towards deep learning models resistant to adversarial attacks. arXiv preprint arXiv:1706.06083 (2017).
- [33] Alireza Makhzani, Jonathon Shlens, Navdeep Jaitly, Ian Goodfellow, and Brendan Frey. 2015. Adversarial autoencoders. arXiv preprint arXiv:1511.05644 (2015).
- [34] Jiang Ming, Zhi Xin, Pengwei Lan, Dinghao Wu, Peng Liu, and Bing Mao. 2017. Impeding behavior-based malware analysis via replacement attacks to malware specifications. *Journal of Computer Virology and Hacking Techniques* 13, 3 (2017), 193–207.
- [35] Zequn Niu, Jingfeng Xue, Dacheng Qu, Yong Wang, Jun Zheng, and Hongfei Zhu. 2022. A novel approach based on adaptive online analysis of encrypted traffic for identifying Malware in IIoT. *Information Sciences* 601 (2022), 162–174.
- [36] Aaron van den Oord, Yazhe Li, and Oriol Vinyals. 2018. Representation learning with contrastive predictive coding. arXiv preprint arXiv:1807.03748 (2018).
- [37] Sean Park, Iqbal Gondal, Joarder Kamruzzaman, and Leo Zhang. 2019. One-Shot Malware Outbreak Detection using Spatio-Temporal Isomorphic Dynamic Features. In 2019 18th IEEE International Conference On Trust, Security And Privacy In Computing And Communications/13th IEEE International Conference On Big Data Science And Engineering (TrustCom/BigDataSE). IEEE, 751–756.
- [38] Razvan Pascanu, Jack W Stokes, Hermineh Sanossian, Mady Marinescu, and Anil Thomas. 2015. Malware classification with recurrent networks. In 2015 IEEE International Conference on Acoustics, Speech and Signal Processing (ICASSP). IEEE, 1916–1920.
- [39] Jiezhong Qiu, Qibin Chen, Yuxiao Dong, Jing Zhang, Hongxia Yang, Ming Ding, Kuansan Wang, and Jie Tang. 2020. Gcc: Graph contrastive coding for graph neural network pre-training. In Proceedings of the 26th ACM SIGKDD International Conference on Knowledge Discovery & Data Mining. 1150–1160.
- [40] Edward Raff, Jon Barker, Jared Sylvester, Robert Brandon, Bryan Catanzaro, and Charles K Nicholas. 2018. Malware detection by eating a whole exe. In Workshops at the Thirty-Second AAAI Conference on Artificial Intelligence.
- [41] Royi Ronen, Marian Radu, Corina Feuerstein, Elad Yom-Tov, and Mansour Ahmadi. 2018. Microsoft malware classification challenge. arXiv preprint arXiv:1802.10135 (2018).
- [42] Angelo Schranko de Oliveira and Renato José Sassi. 2019. Behavioral Malware Detection Using Deep Graph Convolutional Neural Networks. (2019).
- [43] Luman Shi, Jiang Ming, Jianming Fu, Guojun Peng, Dongpeng Xu, Kun Gao, and Xuanchen Pan. 2020. Vahunt: Warding off new repackaged android malware in app-virtualization's clothing. In *Proceedings of the 2020 ACM SIGSAC Conference* on Computer and Communications Security (CCS '20). 535–549.
- [44] Software. 2017. Chinese Academy of Sciences releases "King Kong" malware intelligent analysis system. *Dual-use technologies and products* (2017). https: //doi.org/10.19385/j.cnki.1009-8119.2017.11.046
- [45] Fan-Yun Sun, Jordan Hoffmann, Vikas Verma, and Jian Tang. 2019. Infograph: Unsupervised and semi-supervised graph-level representation learning via mutual information maximization. arXiv preprint arXiv:1908.01000 (2019).
- [46] Mingshen Sun, Xiaolei Li, John CS Lui, Richard TB Ma, and Zhenkai Liang. 2016. Monet: a user-oriented behavior-based malware variants detection system for android. *IEEE Transactions on Information Forensics and Security* 12, 5 (2016), 1103–1112.
- [47] Tiening Sun, Zhong Qian, Sujun Dong, Peifeng Li, and Qiaoming Zhu. 2022. Rumor Detection on Social Media with Graph Adversarial Contrastive Learning. In Proceedings of the ACM Web Conference 2022. 2789–2797.
- [48] Susheel Suresh, Pan Li, Cong Hao, and Jennifer Neville. 2021. Adversarial graph augmentation to improve graph contrastive learning. Advances in Neural Information Processing Systems 34 (2021), 15920–15933.
- 1506 1507 1508

1510

1511

1512

1513

1514

1520

1521

1522

1523

1530

1531

1536

1538

1539

1540

1541 1542

1543

1544

1545

1546

1547

1548

1549

1550

1551

1552

1553

1554

1556

1557

1558

1559

1560

1561

1562

1563

1564

1565

1566

- [49] Ke Tian, Danfeng Yao, Barbara G Ryder, Gang Tan, and Guojun Peng. 2017. Detection of repackaged android malware with code-heterogeneity features. IEEE Transactions on Dependable and Secure Computing 17, 1 (2017), 64-77.
- Xabier Ugarte-Pedrero, Davide Balzarotti, Igor Santos, and Pablo G Bringas. 2015. [50] SoK: Deep packer inspection: A longitudinal study of the complexity of run-time ackers. In 2015 IEEE Symposium on Security and Privacy. IEEE, 659–673.
- [51] Petar Velickovic, Guillem Cucurull, Arantxa Casanova, Adriana Romero, Pietro Lio, and Yoshua Bengio. 2017. Graph attention networks. stat 1050 (2017), 20.
- [52] Petar Veličković, William Fedus, William L Hamilton, Pietro Liò, Yoshua Bengio, 1515 and R Devon Hjelm. 2018. Deep graph infomax. arXiv preprint arXiv:1809.10341 1516 (2018).
- 1517 [53] Peng Wang, Zhijie Tang, and Junfeng Wang. 2021. A novel few-shot malware classification approach for unknown family recognition with multi-prototype 1518 modeling. Computers & Security 106 (2021), 102273. 1519
 - [54] Qi Wang, Wajih Ul Hassan, Ding Li, Kangkook Jee, Xiao Yu, Kexuan Zou, Junghwan Rhee, Zhengzhang Chen, Wei Cheng, Carl A Gunter, et al. 2020. You Are What You Do: Hunting Stealthy Malware via Data Provenance Analysis.. In
 - [55] Shen Wang and S Yu Philip. 2019. Heterogeneous Graph Matching Networks: Application to Unknown Malware Detection. In 2019 IEEE International Conference on Big Data (Big Data). IEEE, 5401-5408.
- 1524 [56] Xiao Wang and Guo-Jun Qi. 2022. Contrastive learning with stronger augmenta-1525 tions. IEEE Transactions on Pattern Analysis and Machine Intelligence (2022).
- Yaqing Wang, Quanming Yao, James T Kwok, and Lionel M Ni. 2020. Generalizing [57] 1526 from a few examples: A survey on few-shot learning. ACM Computing Surveys 1527 (CSUR) 53, 3 (2020), 1-34.
- [58] Ho Chung Wu, Robert Wing Pong Luk, Kam-Fai Wong, and Kui-Lam Kwok. 2008. 1528 Interpreting TF-IDF term weights as making relevance decisions. ACM Trans. 1529 Inf. Syst. 26, 3 (2008), 13:1-13:37. https://doi.org/10.1145/1361684.1361686
 - Yaochen Xie, Zhao Xu, Jingtun Zhang, Zhengyang Wang, and Shuiwang Ji. 2021. [59] Self-supervised learning of graph neural networks: A unified review. arXiv preprint arXiv:2102.10757 (2021).
- 1532 Wenhan Xiong, Jingfei Du, William Yang Wang, and Veselin Stoyanov. 2019. [60] ware Det and Com. 1533 Pretrained encyclopedia: Weakly supervised knowledge-pretrained language model. arXiv preprint arXiv:1912.09637 (2019). 1534

Trovato et al.

1567

1568

1569

1570

1571

1572

1573

1574

1575

1576

1577

1578

1579

1580

1581

1582

1583

1584

1585

1586

1587

1588

1589

1590

1591

1592 1593

1594 1595

- [61] Zhicong Yan, Jun Wu, Gaolei Li, Shenghong Li, and Mohsen Guizani. 2021. Deep Neural Backdoor in Semi-Supervised Learning: Threats and Countermeasures IEEE Trans. Inf. Forensics Secur. 16 (2021), 4827-4842. https://doi.org/10.1109/ TIFS.2021.3116431
- [62] Jianhua Yin and Jianyong Wang. 2014. A dirichlet multinomial mixture modelbased approach for short text clustering. In The 20th ACM SIGKDD International Conference on Knowledge Discovery and Data Mining, KDD '14, New York, NY, USA August 24 - 27, 2014, Sofus A. Macskassy, Claudia Perlich, Jure Leskovec, Wei Wang, and Rayid Ghani (Eds.). ACM, 233-242. https://doi.org/10.1145/2623330. 2623715
- [63] Yuning You, Tianlong Chen, Yongduo Sui, Ting Chen, Zhangyang Wang, and Yang Shen. 2020. Graph contrastive learning with augmentations. Advances in Neural Information Processing Systems 33 (2020), 5812-5823.
- [64] Jixin Zhang, Zheng Qin, Hui Yin, Lu Ou, and Kehuan Zhang. 2019. A featurehybrid malware variants detection using CNN based opcode embedding and BPNN based API embedding. Computers & Security 84 (2019), 376-392.
- [65] Jixin Zhang, Kehuan Zhang, Zheng Qin, Hui Yin, and Qixin Wu. 2018. Sensitive system calls based packed malware variants detection using principal component initialized MultiLayers neural networks. Cybersecurity 1, 1 (2018), 1-13.
- Xiaohan Zhang, Yuan Zhang, Ming Zhong, Daizong Ding, Yinzhi Cao, Yukun [66] Zhang, Mi Zhang, and Min Yang. 2020. Enhancing state-of-the-art classifiers with api semantics to detect evolved android malware. In Proceedings of the 2020 ACM SIGSAC conference on computer and communications security (CCS '20). 757-770.
- Zhilu Zhang and Mert Sabuncu. 2018. Generalized cross entropy loss for training [67] deep neural networks with noisy labels. Advances in neural information processing systems 31 (2018).
- [68] Huan Zhao, Quanming Yao, Jianda Li, Yangqiu Song, and Dik Lun Lee. 2017. Meta-Graph Based Recommendation Fusion over Heterogeneous Information Networks. In Proceedings of the 23rd ACM SIGKDD International Conference on Knowledge Discovery and Data Mining, Halifax, NS, Canada, August 13 - 17, 2017. ACM, 635-644. https://doi.org/10.1145/3097983.3098063
- [69] Kaifa Zhao, Hao Zhou, Yulin Zhu, Xian Zhan, Kai Zhou, Jianfeng Li, Le Yu, Wei Yuan, and Xiapu Luo. 2021. Structural Attack against Graph Based Android Malware Detection. In Proceedings of the 2021 ACM SIGSAC Conference on Computer and Communications Security (CCS '21). 3218-3235.
- 1597 1598 1600 1601 1602 1603 1604 1605 1606 1607 1608 1609 1610 1611 1612 1613 1614 1615 1616 1617 1618 1619 1620 1621 1622 1623 1624